Formatted: Left: 2.5 cm, Right: 2.5 cm, Top: 2.5 cm, Bottom: 2.5 cm

JAUES

Journal of Al Azhar University Engineering Sector

Vol. 13, No. 47, April 2018, 466-480



Formatted: Font: (Default) Times New Roman, Complex Script Font: Times New Roman

Formatted: Font: 12 pt, Bold, Complex Script Font: 12 pt, Bold

Formatted: Font: 12 pt, Bold, Complex Script Font: 12 pt, Bold

Formatted: Font: 12 pt, Bold, Complex Script Font: 12 pt, Bold

Formatted: Font: 12 pt, Bold, Complex Script Font: 12 pt, Bold

Formatted: Font: 12 pt, Complex

Script Font: 12 pt, cor

Formatted: Space Before: 0 pt Formatted: Font: 12 pt, Not Italic, Complex Script Font: 12 pt, Not Italic

Formatted: Font: Not Italic, Complex Script Font: Not Italic

Formatted: Font: 12 pt, Not Italic, Complex Script Font: 12 pt, Not Italic

Formatted: Font: 12 pt, Complex Script Font: 12 pt

Formatted: Font: 12 pt, Not Italic, Complex Script Font: 12 pt, Not Italic

Formatted: Font: Not Italic, Complex Script Font: Not Italic

Formatted: Font: 12 pt, Not Italic, Complex Script Font: 12 pt, Not Italic

Formatted: Font: 12 pt, Complex Script Font: 12 pt

Formatted: Font: Italic, Complex Script Font: Italic

Formatted: Space Before: 0 pt, Line spacing: Exactly 12 pt

Formatted: Font: 12 pt, Complex Script Font: 12 pt

Formatted: Line spacing: Exactly 12

Formatted: Space Before: 0 pt, Line spacing: Exactly 12 pt

Formatted: Line spacing: Exactly 12

Formatted: Font: 12 pt, Complex Script Font: 12 pt

Formatted: Indent: First line: 0 cm, Space Before: 0 pt, After: 0 pt, Line spacing: Exactly 12 pt

Formatted: Space Before: 0 pt, After: 0 pt, Line spacing: Exactly 12 pt

PUBLIC PRIVATE PARTNERSHIP PROJECTS: CONCESSION PERFORMANCE MEASUREMENT.

Mohamed Marzouk *1_and Emad Fayez* *2

Professor of Construction Engineering and Management - Structural Engineering Department,

Engineering, Cairo University, 12613, Giza, Egypt

- Cost Control Director - Orascom Construction - 11221, Cairo - Egypt

E mail: Emad.fayez@Orascom.com

ABSTRACT:

Purpose - Public Private Partnership (PPP) has increased in popularity and is be extensively in the construction market. For PPP projects already completed or for progress, the question is how effective are these projects? Do they meet their perf requirements and are they valuable to the stakeholders? How are PPP project perfc assessed? The main target of this paper to cover the necessity of study key perf indicators (KPIs) that will measure and enhance PPP performance in Egypt.

Design/methodology - A questionnaire survey was conducted to prioritize the functional KPIs for PPP projects. Reliability analysis using the Cronbach's all performed to check the internal consistency and reliability of the results.

Finding - The result of this research will be to contribute to the existing understanding performance measurement of developing countries, by providing a framework for selk KPIs to measure the PPP concessionaire performance. Validation of results was done experts.

Social - The partnership provides a competitive and transparent mechanism to pursue opportunities that bring together ideas, experiences and skills of both sectors and deve creative solutions to a community's needs.

Originally/value - It is targeted that government adopts an evaluation system of concessionaire selection based on performance. The results could be used to create promodels for evaluating PPP project performance.

Keywords: Public-Private Partnerships (PPP), Infrastructure, Concession, Key per Indicators (KPI), Functional KPIs.

1. INTRODUCTION

The procurement of infrastructure and other construction projects has changed signification recent years. One of the latest is implementing Public Private Partnership (Plinvolvement of private sector, in partnership with government, has been promoted as of improving development of infrastructure and service delivery of various sectors. concept is not a new one. In 1589, Perrier brothers were contracted to construct supply system in Paris.

The United Kingdom has pioneered the trend. Through its Private Finance (PFI). PPPs allow governments to improve the quality and accessibility of public without burdening public finances. PPP can also provide more Value for Mone compared to other forms of procurement and production due to private sector innovation (Ismail, 2013) and better risk allocation. Countries with remarkal experience have found that PPPs manage financial and execution better than tr

Formatted: Font: 8 pt. Not Bold. Complex Script Font: 8 pt, Not Bold

Formatted: Font: 8 pt, Complex Script

Field Code Changed

Formatted: Line spacing: Exactly 12

0 pt, Line spacing: Exactly 12 pt

Formatted: Font: 12 pt, Complex Script Font: 12 pt

Formatted: Font: 12 pt, Complex

Script Font: 12 pt

Formatted: Space Before: 0 pt. After:

Formatted: Line spacing: Exactly 12

Formatted: Space Before: 0 pt, Line spacing: Exactly 12 pt

procurement methods, typically attributed to the incentives created by the PPP sta structure. In the other hand, the limited number of private partners that are suitable to these types of projects might limit the competitiveness required for cost-effective.

Egypt similar to other developing countries, used PPP to providing a new s investment in the required infrastructure projects. PPP has the ability to reduce s borrowing, create local long-term funding markets, stimulate job creation and imp quality of public services to the Egyptian peoples. Egypt's PPP policy framework i of performance-based contracts (Egypt PPP Central Unit). Many of the comple projects have been considered as successful, but the question is how to measure and this success?

2. LITERATURE REVIEW

PPP is increasing in popularity and is being used widely for infra development in the global construction market (Tang et al. 2010). PPP arrangeme been driven by limitations in public funds and the need to leverage expertise from th sector to improve the quality and efficiency of public services (Grimsey and Lewis The financial crisis of 2008 renewed the attention on PPP projects (Greve and Hodg PPPs are unlikely to completely replace traditional methods of investment in infra projects. PPP runs on the boundary of the public and private sectors (Lienert, 2009) politically, they represent a third way in which governments can provide certai services (Grimsey and Lewis, 2005). The development of PPP is part of a general w trend towards increasing private sector participation in public infrastructure deve (Harris, 2003). PPPs are often considered a 'solution for all problems' by some gov institutions in providing the required services, especially infrastructure (Cagnino et a Due to pressure arising from increasing demands, levels, and the deteriorating state of infrastructure, many governments were forced to introduce Public Private Pa arrangements (Buckberg et al, 2015). The challenge to the PPP market is to en projects can be financed under current market conditions and that they still can deli (Yuan et al., 2011). The best delivered VfM does not correspond to the lowest starti but VfM is defined as the optimum combination of whole life cost and quality to user's requirements. (Coulson 2008, Barutha 2016). In 1992, UK Conservative Gov introduced the Public Finance Initiative (PFI). The focus was to reduce the Publi Borrowing Requirement. Yet in 1997, when Labor government was elected, PPPs s shift the emphasis to the VfM through risk allocation (Davies, 2008). PPP marke developed countries have since matured and private investors now have full confi their markets (Osei-Kyei and Chan, 2015).

The European Investment Bank (EIB 2004) suggests that PPPs are "the related the related to the r formed between private sectors and the public often with the aim of introducing priva resources and/or expertise in order to provide and deliver public sector assets and s The Public Private Infrastructure Advisory Facility (PPIAF) in Europe provides a defi which a PPP "involves the private sector in aspects of the provision of infrastructure of new or existing infrastructure services that have traditionally been prov government".

PPP projects do not minimize the public sector's responsibility to improv services, only the methodology for its provision and procurement is different. Publi partnerships are characterized by the degree to which the public and private sectors risks, obligations, and benefits of a project (Yuan et al., 2011). A key significant charof PPP is the allocation and sharing of risk among parties (Ke et al., 2010). Prc performance risks usually allocated to the party best able to manage or mitigate th (Leiringer, 2006). The main objective of PPPs is to effectively manage project risk: public sector administrative costs, solve the problem of public sector budgeting con provide higher quality public products and services, and save time delivering the (Yuan et al., 2010).

According to Deloitte Research (2006), a variety of new and innovative PPP models have been developed to address various challenges posed to publi partnerships in specific conditions and sectors. These models include Alliance, E Competitive, Partnership, Incremental Partnership, Integrator and Joint Venture. The certainty the public sector possesses about its infrastructure and service requirement

Formatted: Font: 8 pt, Complex Script

Formatted: Line spacing: Exactly 12

Formatted: Font: 12 pt, Complex Script Font: 12 pt

PUBLIC PRIVATE PARTNERSHIP PROJECTS: CONCESSIONAIRE PERFORMANCE MEASUREMENT

be a key determinant in the choice of the model. Egyptian models for PPP projects us private developer scheme or conventional procurement.

Performance measurement and management are not new concepts. Perf measurement has probably existed, in some forms, as long as management I exercised. If historic investigations are undertaken, it might be able to link perf measurement of the management activities in earlier civilizations like the Egyptian, and others. Neely et al. (2002) stated that if there is no measure, there wil improvement. Measuring performance is not an easy mission and usually faces the r of different operating levels in the organization. De Wit (1988) stated that it is still how to measure project success since project participants identify success or foldifferent ways. Lim and Mohamed (1999) indicated that project's success should be from the different perspectives of the individual client, developer, contractor, end use public. PPP projects have different phases and different stakeholders need to mea specify the level of project success and achievement of its targets (Hodge and Greve 2)

The origins of Key Performance Indicator can be traced to 1976 in an article r. by BusinessWeek. The Centre of Construction Innovation for Constructing Excellenc defines KPIs based on each single word forming the KPI terminology; "key" means define when a project is successful, "performance" means how the success is demo and "indicator," means how to measure the success. Performance indicators ha described as potential effectiveness attributes to measure overall effectiveness of PPI (Yuan et al., 2011).

PPP research in Egypt is very minor in the area of critical success factors (C and Chan, 2015) and nearly missing in area of PPP performance measurement. As a missing standard method of assessing PPP project performance in Egypt, and the la historical performance data, there is no PPP benchmark. The main aim of this resea provide a roadmap to assessing performance of PPP projects in Egypt from the co company's point of view. The detail works, including identifying the key character PPP projects, classifying and prioritizing the key performance indicators for PPP especially in Egypt.

3. RESEARCH METHODOLOGY

For continuous improvement, it is necessary to design a measurement syst strong performance indicators with capabilities to measure the performance as supporting short and long-term strategic planning for the organization. The performance measurement system is not a matter of selecting the right measures implies a major change in decision-making processes and learning approaches impl within an organization.

In order to achieve the aim and objective of this research, research method consisting of the following steps:

- Study Public Private Partnership projects and the development of PPP in Egyp
- Investigate how the PPP projects performance could be measured from the co company's point of view.
- A Questionnaire and interviews with PPP experts are conducted to identify the important indicators.
- Use reliability analysis tests to check the internal consistency and reliability results.
- Develop a set of key performance indicators to measure the concession con performance in Egypt by using the weighted average mean technique.

The results presented in this paper are expected to enlighten governments in de countries, especially Egypt, to fully adopt the PPP performance evaluation syste different stakeholder's perspectives which will control and enhance its future performance.

Formatted: Space Before: 0 pt, Line spacing: Exactly 12 pt

Formatted: Font: 12 pt, Complex Script Font: 12 pt

Formatted: Line spacing: Exactly 12

Formatted: Font: 8 pt, Complex Script

Formatted: Space Before: 0 pt, After:

0 pt, Line spacing: Exactly 12 pt

Formatted: Line spacing: Exactly 12

Formatted: Space Before: 0 pt, After:

0 pt, Line spacing: Exactly 12 pt

4. PUBLIC PRIVATE PARTNERSHIPS - EGYPTIAN PERSPECTIVES

The level of a country's economic achievement is directly correlated to the adequacy in the country's public services. Developed countries have establish infrastructure and are ready to further modernize them, but this is not the case of de countries like Egypt. They are lacking far behind developed countries and are gener faced with great difficulty to barely suffice basic infrastructures such as health and ex As a result, public services in these countries, along with their economic performa relatively poor. Each country takes its own path to developing infrastructure PPPs.

PPP projects as a concept has a long history in Egypt starting from the Suproject in 1859 (De Lemos et al., 2000). With the world tendency towards these projects, in 2006 the Government of Egypt (GoE) adopted a new long-term policy or partnership with the Private Sector to offer a new source of investment capital and f required for infrastructure projects. Other goals were to reduce sovereign borrov associated risks and reduce the burden on the budget without prejudice to State con possession of such facilities, during the operation period and even revert back at the e contract. The GoE established, PPP central unit acts as a "Centre of Expertise" vested with the mission to introduce and communicate the Public Private Partnershi to develop practices and to take a vital role in the delivery of the initial projects.

GoE issued Law no. 67 – 2010 and its Executive Regulations for Partnersh The Private Sector which states tender procedures and the main clauses of the between the government & private sector. Through the PPP Central Unit many large were contracted or went under tendering/feasibility studies. Another Egyptian model projects, established by the Ministry of Housing and Urban Community, for provic for development companies to construct communities. The developer manages, construct and are responsible for the project marketing. The Urban Community share the revenue and agreed percentage of the project built area. It became the gener especially in new cities such as New Cairo and New Administration Capital.

5. PPP PROJECT'S KEY PERFORMANCE INDICATORS

Many of the completed PPP projects have been pronounced as successful question is how effective or how beneficial are these projects? Do they me performance requirements? How are they valuable to stakeholders? How is PPI performance evaluated, in terms of project characteristics, financial and marketing, in and learning, stakeholders and process indicators? For PPP projects already complete operational phase or for those in progress, there is a need to investigate the key perf indicators that will measure and enhance their performance. It is important to define factors that characterizes them and that has more influence on the project success Success Factors). These indicators, which depend on the objectives of each project basis of evaluation, since they allow comparing actual performance with the planned, of effectiveness, efficiency and quality. These indicators are useful tools for perf management.

During the life cycle of the PPP projects, performance may be change, due to factors influence. Some of these factors are static which would be traditionally fixe beginning of the projects. The other factors are dynamic process-based which will be by external environment or internal operational factors and will further influent performance (Haponava and Al-Jibouri, 2011). PPPs always stress on VfM and internal operational factors and will further influence of the performance of the pe therefore the factors that influence the performance of PPP projects would complicated than traditional construction activities, which should consider the integ static and dynamic factors and the benefits of different stakeholders to achieve VfM.

Public Private Partnership projects are different from normal construction pr the presence of the concession company as the financier. Many studies investigate the KPIs for PPP projects, Ismail (2009) developed a study to define and prioritize the P in Malaysia. For monitoring the PPPs project in Nigeria, Adenitis et al. (2011), de fifteen KPIs based on surveys submitted to various entities involved in projects mat with this contracting model. Yuan et al. (2011), select 48 KPIs based on his res measure PPP projects' performance and he grouped them in five KPI's group. Based

Formatted: Font: 8 pt, Complex Script

Formatted: Line spacing: Exactly 12

Formatted: Indent: First line: 0 cm. Line spacing: Exactly 12 pt

Formatted: Line spacing: Exactly 12

Formatted: Indent: First line: 0 cm. Line spacing: Exactly 12 pt

Formatted: Line spacing: Exactly 12

Formatted: Indent: First line: 0 cm, Line spacing: Exactly 12 pt

Formatted: Line spacing: Exactly 12

Formatted: Indent: Before: 0 cm, First line: 0 cm, Line spacing: Exactly 12 pt, Tab stops: Not at 0.56 cm

Formatted: Line spacing: Exactly 12

Formatted: Indent: First line: 0 cm,

Line spacing: Exactly 12 pt

Formatted: Font: 12 pt, Complex

Script Font: 12 pt

Formatted: Font: 12 pt, Complex Script Font: 12 pt

PUBLIC PRIVATE PARTNERSHIP PROJECTS: CONCESSIONAIRE PERFORMANCE MEASUREMENT

studies, Public Private Partnership projects' KPIs are classified into three main category sub-categories:

- **Operational KPIs:** are intended to monitor the performance of the project di operation phase
- Functional KPIs: serve to monitor the performance of the PPP and are class the economic component, social, environmental, learning and innovation, poli
- Professional KPIs: are intended to monitor the performance of the profe involved in project e.g. engineers, architects, surveyors, contractors and suppli Many studies were done before to measure the performance and define the KPIs for both the design and professional phases (Torbett et al. 2001, Budworm 2) Molenaar and Navarro (2011).

For operational KPIs, majority of performance studies give special attention construction phase. It is the most critical phase and includes the majority of the proje and difficulties during the project life cycles. Many studies conducted to esta framework of construction project performance measurement and define the requi sufficient KPI's. A separate study was prepared by the authors of the most importa for construction projects taking into consideration the organization size (Small – Me large) and type of projects (Heavy Civil - Industrial - Building). The output wa models to evaluate the overall project performance.

Functional KPIs is the main objective of this study through defining th functional KPIs and ranking them according to the survey results. These 52 KPIs summary results of the literature review of PPP projects and what proposed by the and PPP experts during the pilot study. Figure 1 depicts the six main categories (Eco Environment, Political, Legal, Social, and Innovation and Learning) up to compone of the considered 52 functional KPIs.

6. QUESTIONNAIRE DESIGN OF KPIS FOR PPP PROJECTS

A questionnaire was designed to evaluate the performance or success for PPP proj the development company or what named in these types of projects "the concession The questionnaire titled "Questionnaire to develop a series of Key Performance Inc.). (KPIs) to Measure Performance of Egyptian Public Private Partnership projects (PPI structure of the questionnaire consists of three parts; the first contain personal infor the second collect information about the organization and the third present KPIs wl required to identify their priorities.

A pilot study was carried out among Five PPP professionals. All of them had v knowledge in construction management. Individual meetings held to measure the identify any ambiguities and measure the required time to respond. The questionnai final forms, was issued after considering all the finding of the pilot study.

7. QUESTIONNAIRE FINDINGS AND RESULTS ANALYSIS

60 questionnaires were received out of a total of 98 distributed (61.2%), which is percentage of such type of questionnaires which need a certain level of experience i Private Partnership projects. The sample of respondents represents 19 organization results were tabulated and analyzed as follows:

7.1. The Respondents Data

Figure 2 illustrates the working positions of the respondents. The results showed tendency of the respondents to be from managerial positions. 52.0% of respond between team leader up to director/general manager. The respondents overall had a h of education and academic studies. 32.0% of the total sample having a post-graduat up to a PhD.

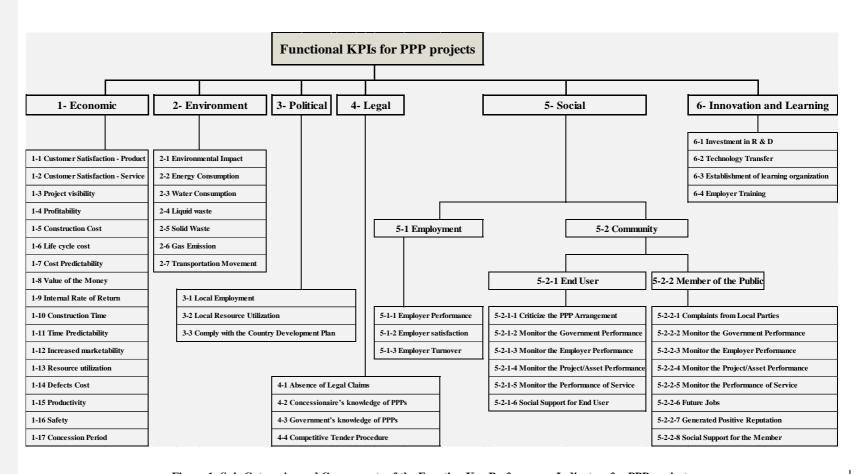


Figure 1: Sub-Categories and Components of the Function Key Performance Indicators for PPP projects

Formatted: Font: Bold, Complex Script Font: Bold

Formatted: Line spacing: Exactly 12

The results also show that 67.4% of the respondents have more than 10 of exj and 39.6% of them have more than 16 years of experience in PPP and construction. These measurements confirm that the respondents come from high levels of experience field of construction along with the having experience in the different phases of PPP r

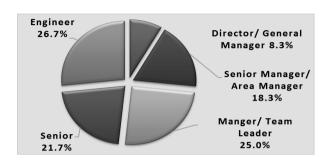


Figure 2: Work positions for the questionnaire respondents

Formatted: Font: Bold, Complex Script Font: Bold

Formatted: Indent: First line: 0 cm,

Line spacing: Exactly 12 pt

Formatted: Font:

Formatted: Font:

7.2. Organization and PPP Project Data

The majority of the questionnaire respondents were from construction contractor co which are expected because concession companies in Egypt are usually large companies. Those companies usually represent the private partner in PPP projects. I depicts the role of respondents' companies in the construction field.

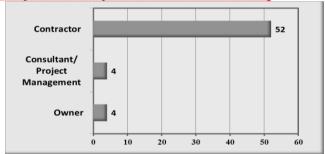


Figure 3: Respondent's Companies current role in the construction field

Formatted: Line spacing: single

7.3. Average Yearly Organization Revenue and Number of Employees

The average yearly revenue of respondents' organizations is one of the criteria categorizing the company sizes in small, medium and large organizations, 58.6% f respondents coming from an organization with yearly revenue of more than \$100 l Another indicator also used in classifying the organization size is the number of em 80% of the respondents work in organizations of more than 500 employees. Both resultant the most of the respondents are from large organizations which are suitable projects' nature.

7.4. Use KPI in the Organization

76.7% of the respondents confirmed the use of KPIs in their organization. T percentage is seemingly reasonable as most of the companies which dealing w projects are large organizations and would have its own system for measuring perforn

Formatted: Font: 8 pt, Not Bold, Complex Script Font: 8 pt, Not Bold

Formatted: Font: 8 pt, Complex Script Font: 8 pt

Formatted: Indent: First line: 0 cm,

Line spacing: single

7.5. PPP Project Type

•Figure 4 illustrates that more than 78% of the respondents have experience in stude execution of PPP projects through infrastructure and energy projects. The remaining experience, either in Egypt or other international experience, in other PPP projects transportation, education, health and other. The major PPP projects executed construction in Egypt come from public infrastructure and energy projects.

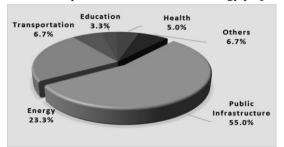


Figure 4: PPP project classification based on respondent's experience with PPP projects

Formatted: Font: Bold, Complex Script Font: Bold

Formatted: Font: Bold, Complex Script Font: Bold

Formatted: Line spacing: single

Formatted: Indent: First line: 0 cm,

Line spacing: single

Formatted: Line spacing: single

7.6. Project Concession Period

Based on the respondents' experience, concession period ranged between 10 years years with the peak being between 15-20 years. The small percentages of other per to fact that some of the respondents worked before in other countries than Egypt, at countries were the sole source of their experiences in PPP projects. Figure 5 depreferred concession period, according to survey results.

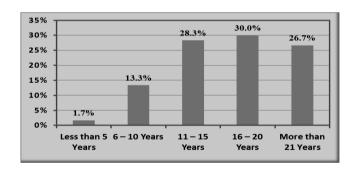


Figure 5: PPP Projects Concession Period

Formatted: Line spacing: Exactly 12

8. Consistency of Survey Data

Statistical Package for Social Sciences (SPSS) used to check the survey result reliability analysis test. The reliability analysis using Cronbach's alpha model was co to measure the reliability of the data set. The Cronbach's alpha values range betwee +1, where an alpha value greater than 0.70 is considered acceptable. The Cronbach value of the survey data is 0.951 (F = 4.4, sig. = 0.00), which is above the acceptable 0.70. This value signifies a good internal consistency and reliability of the research da

Formatted: Font: 8 pt, Complex

Script Font: 8 pt

Formatted: Indent: First line: 0 cm, Line spacing: Exactly 12 pt

Formatted: Line spacing: Exactly 12

Formatted: Font: 8 pt, Complex

Script Font: 8 pt

Formatted: Font: 4 pt, Complex Script Font: 4 pt

Formatted: Font: Bold, Complex

Script Font: Bold

Formatted: Font: 6 pt, Complex Script Font: 6 pt

Formatted: Indent: First line: 0 cm,

Line spacing: Exactly 12 pt

Formatted: Font: 6 pt, Complex

Script Font: 6 pt

Formatted: Indent: Before: 0.21 cm,

After: 0.19 cm

Formatted: Font: Bold, Complex Script Font: Bold, Condensed by 0.05

Formatted: Indent: Before: 0.21 cm,

After: 0.19 cm

Formatted: Indent: First line: 0 cm, After: 0.19 cm, Line spacing: Exactly

Formatted: Condensed by 0.05 pt

Formatted: After: 0.19 cm, Line

spacing: Exactly 12 pt

9. Determination and Prioritization of PPP Project KPI's

The determination and prioritization of the KPIs is very important to develor proposed KPI system for PPP. These two targets are extensively achieved through this par questionnaire analysis. This part concentrated on functional KPIs which monitor the performance that affects the project's purpose and function. Also, has become the govern main concern which includes the interests of various project parties. Before goi details of the functional KPIs, here is a summary of the results of the other two gro PPP KPIs.

For professional KPIs, figure 6 shows that mechanical and electrical components first prioritization of the professional KPIs with a total score 77.5% followed with tl and structural components. In Egypt, like most countries, the most difficult part of p execution is the electromechanical work. This difficulty pushes the respondents to g mechanical and electrical component the most important rank. The product comnamely manufacturer, supplier etc., is the third choice.

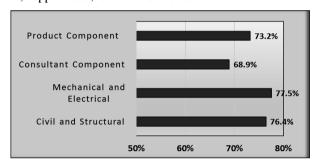


Figure 6: Rank the main Categories of Professional KPIs

Figure 7 depicts the rank of operational KPIs which is the third sub-category of the K PPP. Construction component gets the highest rank of operation KPIs component construction components are chosen as the second preferred component; the third pla given to post-construction component. Authors have another study for the most im KPIs for construction projects in Egypt taking into consideration the organization s type of project. The output was seven assessment models to evaluate the overall performance.

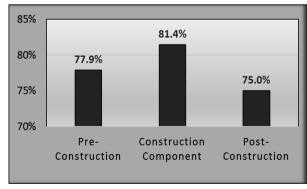


Figure 7: Priority of the main categories of Operation KPIs

Formatted: Font: 8 pt, Not Bold,

Complex Script Font: 8 pt, Not Bold

Formatted: Font: 8 pt, Complex

Script Font: 8 pt

Formatted: Condensed by 0.05 pt

Formatted: Indent: First line: 0 cm, After: 0.19 cm, Line spacing: Exactly

12 pt

PUBLIC PRIVATE PARTNERSHIP PROJECTS: CONCESSIONAIRE PERFORMANCE MEASUREMENT


According to the survey results, the most preferred sub-category of functional K shown in Figure 8, is the economic which monitoring the effects of PPP proj monetary issues, followed with Innovation and learning. The environmental sub-category the third ranking, followed by the social sub-category monitoring the effects projects on the society and finally legal and political sub-categories.

Formatted: Font: 8 pt, Not Bold, Complex Script Font: 8 pt, Not Bold

Formatted: Font: 8 pt, Complex

Script Font: 8 pt

Formatted: Condensed by 0.05 pt



Formatted: Indent: First line: 0 cm,

After: 0.19 cm

Formatted: Font: Bold, Complex Script Font: Bold, Condensed by 0.05

Formatted: Indent: First line: 0 cm,

After: 0.19 cm

Formatted: Font: Bold, Complex Script Font: Bold, Condensed by 0.05

Formatted: Condensed by 0.05 pt

Formatted: Indent: First line: 0 cm, Line spacing: Exactly 12 pt

Formatted: Indent: Before: 0.21 cm, First line: 0 cm, After: 0.19 cm, Line spacing: Exactly 12 pt

Formatted: Font: 6 pt, Complex

Script Font: 6 pt

Formatted: Font: Bold, Complex

Script Font: Bold

Formatted: Centered

Figure 8: Prioritize the Main Categories of Function KPIs.

- One of the results which indicate a high awareness among the respondents is the ranking of innovation and learning KPIs as one of the major measurements of the pusucess. Employer training gets the high score of this sub-category, follow establishment of learning, organization, and technology transfer. In prioritizing the variety of environment sub-category components, the highest ranking is placed by the consumption, followed with whole life impact, environmental impact.
- Table 1, illustrate the method used in calculating the overall factor used in assessn components of the six sub-categories. As the economic sub-category get the firs 100% overall factor was assigned to economic sub-category and relative percentage calculated for the other five sub-categories based on percentage of every sub-category economic percentage. The same method used to calculate the relative percentage components of social sub-category. Overall factor used to calculate the relative score function KPIs.

Table 1: Overall Factor for Function KPIs Components

	Sr.	Functional KPI Sub-Category	%	Relative Percentage	Components	%	Relative Percentage	Overall Factor
Γ	1	Economic Component	78.00%	100.00%				100.0%
Γ	2	Environment Component	73.67%	94.44%				94.4%
	3	Political Component	66.67%	85.47%				85.5%
Γ	4	Legal Component	66.33%	85.04%				85.0%
Γ	5	Social Component	71.00%	91.03%				91.0%
	5 - 1				Employment	67.1%	95.4%	86.9%
	5 - 2 - 1				End-user	70.4%	100.0%	91.0%
	5 - 2 - 2				Member of the public	65.7%	93.4%	85.0%
	6	Innovation and Learning	74.00%	94.87%				94.9%
_								

Formatted: Condensed by 0.05 pt

Formatted: Indent: First line: 0 cm,

Line spacing: Exactly 12 pt

Formatted: Centered, After: 0.18 cm

Table 2, below, lists the priority of functional KPIs components while consider overall score based on the relative weight of the sub-categories and its components. F

Formatted: Font: 8 pt, Not Bold, Complex Script Font: 8 pt, Not Bold

Formatted: Font: 8 pt, Complex Script Font: 8 pt

Formatted: Font: Bold, Complex

Script Font: Bold

Table 2: The overall ranking for Functional Key Performance Indicators for PPP pr										
KPI Code	Category	Key Performance Indicators	Score	S. D.	Relative Score	Rank				
1-1		Customer satisfaction on Product	3.98	0.98	79.7%	5				
1-2		Customer satisfaction on Service	4.32	0.60	86.3%	1				
1-3		Project Feasibility	3.90	0.86	78.0%	6				
1-4		Profitability	4.02	1.08	80.3%	3				
1-5		Construction Cost	3.90	0.93	78.0%	6				
1-6		Life cycle cost	4.12	0.80	82.3%	2				
1-7		Predictability of design and construction cost	3.63	0.80	72.7%	12				
1-8	1 Francis	Value for Money	4.00	0.86	80.0%	4				
1-9	1- Economic Component	Internal Rate of Return	3.72	0.98	74.3%	11				
1-10	Component	Construction Time	3.77	0.93	75.3%	10				
1-11		Time Predictability	3.55	0.85	71.0%	15				
1-12		Increased Marketability	3.22	1.04	64.3%	33				
1-13		Resource utilization	3.62	0.99	72.3%	13				
1-14		Defects Cost	3.37	0.96	67.3%	22				
1-15		Productivity	3.88	0.78	77.7%	8				
1-16		Safety	3.85	0.97	77.0%	9				
1-17		Concession Period	3.38	0.98	67.7%	20				
2-1		Environmental Impact	3.68	1.03	69.5%	18				
2-2		Energy Consumption	3.73	0.99	69.8%	16				
2-3	2 F	Water Consumption	3.65	1.05	67.8%	19				
2-4	2- Environment Component	Whole Life Impact	3.52	1.05	65.8%	27				
2-5	Component	Liquid waste	3.30	1.00	62.4%	38				
2-6		Gas Emission	3.37	1.09	62.4%	38				
2-7		Transportation Movement	3.35	1.01	62.7%	37				
3-1	2. D. P 1	Local Employment	3.58	0.81	60.7%	44				
3-2	3- Political Component	Local Resource Utilization	3.58	0.85	61.4%	42				
3-3	Component	Comply with the Country Development Plan	3.92	0.96	66.5%	26				
4-1		Absence of Legal Claims	3.58	0.98	60.4%	46				
4-2	4 I C	Concessionaire's knowledge of PPPs	3.80	0.99	63.8%	35				
4-3	4- Legal Component	Government's knowledge of PPPs	3.77	0.93	63.5%	36				
4-4		Competitive Tender Procedure	3.57	1.05	59.8%	47				
5-1-1		Employer Performance	3.75	0.77	65.2%	31				
5-1-2		Employer satisfaction	3.82	0.98	67.0%	23				
5-1-3		Employer Turnover	3.70	0.83	64.2%	34				
5-2-1-1		Criticize the PPP Arrangement	2.97	0.74	58.5%	52				
5-2-1-2		Monitor the Government Performance	3.43	0.81	62.4%	38				
5-2-1-3		Monitor the Employer Performance	3.55	0.87	64.4%	32				
5-2-1-4		Monitor the Project/Asset Performance	3.53	0.91	65.3%	28				
5-2-1-5		Monitor the Performance of service	3.90	0.95	71.2%	14				
5-2-1-6	5- Social Component	Social Support for End User	3.58	1.08	65.3%	28				
5-2-2-1		Complaints from Local Parties	3.37	0.66	57.4%	51				
5-2-2-2		Monitor the Government Performance	3.47	0.89	58.3%	50				
5-2-2-3		Monitor the Employer Performance	3.62	0.85	61.3%	43				
5-2-2-4		Monitor the Project/Asset Performance	3.63	0.86	62.2%	41				
5-2-2-5		Monitor the Performance of service	3.83	0.87	65.3%	28				
5-2-2-6		Future Jobs	3.55	0.93	59.8%	47				
5-2-2-7		Generated Positive Reputation	3.60	0.94	60.7%	44				
5-2-2-8		Social Support for the member	3.53	0.89	59.8%	47				
6-1		Investment in R & D	3.58	1.03	66.7%	24				
6-2	6- Innovation and	Technology Transfer	3.55	0.91	66.7%	24				
6-3	Learning	Establishment of Learning Organization	3.55	0.87	67.4%	21				
6-4	5	Employer Training	3.67	0.84	69.8%	16				
0-7		Employer framing	3.07	0.04	07.070	10				

Formatted: Line spacing: Exactly 12

the components of economic sub-category which is consisting of seventeen Indicator get the first rank of the six Functional KPIs sub-categories, the components of ecosub-category get the first 10th places of overall assessment of functional KPIs rankin first KPI is customer satisfaction on service, followed by the life cycle cost, profit to the for more and customer satisfaction on product. value for money and customer satisfaction on product.

Formatted: Font: 8 pt, Complex

Script Font: 8 pt

10. Validation of Results by PPP Experts

The Final step was results validation by PPP experts. According to researches, four to six experts are considered sufficient for validation (Cheung, For this research, six experts not participated in pilot study or questionnaire surve chosen. Experts should have knowledge and experience in different areas includin KPIs as well as different procurement approaches and evaluation techniques. The of this interview is based on evaluation of questionnaire survey resulting which was to them earlier in order to have a general view and a clear idea about the subject and the benefit of meeting. All of the experts agreed that the list of KPI indicators is s and sufficient to be implemented in assessing the performance of PPP r concessionaire. Nevertheless, two experts claim that the indicators are too ex seeing as the PPP in Egypt is still in its early stages and the issue needs to be sin this point. The experts still trust that the KPIs for PPP have a very significant pote support the Egyptian government and PPP central unit in monitoring the concessionaire performance and subsequently restructuring the Egyptian PPP ev models. The experts also claimed that the function of every KPI in measuring performance and subsequently restructuring the Egyptian PPP ev models. is not obviously specified. The researchers stated that all KPIs functions are clear direct interpretation of the components itself and the short description provided researchers in questionnaire also. It was agreed, no major changes are required.

One from expert suggests that the Likert scale should be classified in d categories according to the nature of KPIs, for example, components of environme category are inaccurate to be scaled as "1 = poor" to "5 = excellent", yet should be class "1 = highly impacted" to "5 = highly not impacted". Another expert proposed t Likert scale is better to be scaled from "1 = poor" to "4 = excellent" to avoid the behavior of respondents in neutral performance evaluation, precisely "3 = neither prexcellent".

Another suggestion for improving KPIs implementation, experts propose t KPIs for PPP can transformed into an interactive model which can easily calcul performance results achieved by the concessionaire. This model should also be conclude the performance, excellent or poor, and ultimately suggest whether a per reward should be respectively imposed or awarded based on the performance output model need to be flexible enough to accommodate any other KPIs indicators or to unnecessary KPIs for different projects' type. This flexibility will allow this KPIs system implemented in evaluating the performance of other types of projects provided we other procurement approaches. Actually, many developed countries have KPIs system record of construction project output. This issue may be extending to issue subcontractors' classification certificates based on assessing their performance by KP

One of the experts claimed that a PPP project deals with end users when the or the output of the project can be provided directly to the end users, such as a h project or hospitals. On the other hand, in the case of a water treatment plant, treatment plant or power plant; the project output will be part of the overall service property government and provided indirectly to the users. In this case, one of the public could be used.

Finally, it can be declared that the establishment of KPIs for PPPs is f and can be applied to Egypt's construction industry for the assessment concessionaire performance. Regular monitoring, observation and strict implement should ensure the success of the KPIs for PPP in Egypt.

11. SUMMARY AND CONCLUSION

The increasing demand for quality public services is clear in many countries the world. There are incredible changes happening to the government's approproviding infrastructure to the public, as the world is facing challenges of moderni globalization and restructuring of national economies. The public private part

Formatted: Space Before: 0 pt, Line spacing: Exactly 12 pt

Formatted: Line spacing: Exactly 12

Formatted: Font: 8 pt, Not Bold, Complex Script Font: 8 pt, Not Bold

Formatted: Font: 8 pt, Complex

Script Font: 8 pt

Formatted: Space Before: 0 pt, Line spacing: Exactly 12 pt

Formatted: Indent: First line: 0 cm, Line spacing: Exactly 12 pt

Formatted: Line spacing: Exactly 12 pt

Formatted: Space Before: 0 pt, Line spacing: Exactly 12 pt

Formatted: Indent: Before: 0 cm, Hanging: 1.27 cm, Space Before: 0 pt, Line spacing: Exactly 12 pt, Numbered + Level: 1 + Numbering Style: 1, 2, 3, ... + Start at: 1 + Alignment: Right + Aligned at: 1.9 cm + Tab after: 2.54 cm + Indent at: 2.54 cm, Tab stops: Not at 2.54 cm provides competitive and transparent mechanisms to pursue opportunities that together the ideas, experiences and skills of both sectors, and develop creative solut meet a community's needs, expectations and aspirations.

Egypt is moving more seriously into using the partnership with the private se many projects and areas to offer a new source of investment capital and financing, sovereign borrowing and associated risks, and reduce the burden on the budget. One major difficulties to promote improvement in construction companies is the lack of performance measurements. This evaluation is required to identify and measur quantitative manner the success from many perspectives, not only the financi profitability points of view. Also, measuring performance helps an organization to i the areas that require attention and improvement, give a chance to take the new corrective actions or improvement plans. A questionnaire survey was conducted to the most important key performance indicators for PPP projects. With 60 res received, prioritization of KPI areas has been satisfactorily instituted. The research will contribute to improving the existing but limited knowledge of PPP performance. measurement in developing countries, especially Egypt, by providing a framework selecting KPIs to measure the PPP concessionaire performance. It is expecte government and policymakers adopt an evaluation system for concessionaire se based on their recorded performance. The following are the findings and conclus this research:

- KPIs for PPP projects are classified to three main categories which are fundoperational and professional.
- Economic sub-category gets the first rank of prioritizing functional KF categories, followed by Innovation and learning. Environmental. sub-category § third ranking, followed by social KPIs.
- Customer satisfaction on service gets the highest rank of overall assessment components of functional KPIs. The second rank of importance was given to lif cost, followed by profitability.
- Mechanical and electrical components get the first prioritization of the profe KPIs followed by the civil and structural (C&S) components.
- Construction components represented the highest rank of operational KPIs
- Expert interviews concluded that incorporating KPIs on PPP is feasible to be to Egypt, at least partially right now and fully later. Consistent monitoring, an implementation should be performed to ensure the success of KPIs for Egyprojects
- KPI's could be used by the Egyptian PPP Central Unit to rank Egyptian com like many developed countries do, which considers performance as the main be a contractor's evaluation which will give a positive impact on using KPI's in Egyptian companies. The implementation needs a strong system to collect performance data of all companies and issue periodically, classification manual on companies' performance.
- The overall results prove that the awareness of the construction players has dever from achieving the required profitability only, to sustaining environment is where the environmental have been prioritized as the third sub-category functional KPIs. The same is also shown for innovation and learning, included component technology transfer which gets the second rank.
- Future work on key performance indicators based on this work is creating pre models to anticipate the performance of PPP projects based on the results measured phase of the project life cycle.

REFERENCES

- Adeniyi, O., Aje, I.O. and Ogunsemi, D.R., 2011. Strengths, weaknesses, opportunithreats for public-private partners in infrastructure delivery in Nigeria. Jo Construction Project Management and Innovation, 1(2), pp.130-154.
- Badran, Y., 2013. Risk analysis and contract management for Public Private Pa projects in Egypt.

Formatted: Font: 8 pt, Complex

Script Font: 8 pt

PUBLIC PRIVATE PARTNERSHIP PROJECTS: CONCESSIONAIRE PERFORMANCE MEASUREMENT

- Buckberg, E., Kearney, O. and Stolleman, N., 2015. Expanding the Market for Infra Public-Private Partnerships: Alternative Risk and Profit Sharing Approaches to Align and Investor Interests.
- 4. Barutha, P.J., 2016. A framework for value for money assessment on public partnership mega-projects (Doctoral dissertation, Iowa State University).
- 5. Budawara, N., 2009. Key performance indicators to measure design perforn construction (Doctoral dissertation, Concordia University).
- 6. Cheung, E., 2009. Developing a best practice framework for implementing publi partnerships (PPP) in Hong Kong (Doctoral dissertation, Queensland Unive Technology).
- Coulson, A., 2008. Value for money in PFI proposals: A commentary on the UK Guidelines for Public Sector Comparators. Public Administration, 86(2), pp.483-498.
- 8. Davies, J.P., 2008. Alliance contracts and public sector governance. Griffith Law.
- De Lemos, T., Betts, M., Eaton, D. and De Almeida, L.T., 2000. From concessions t finance and the private finance initiative. Journal of Project Finance, 6(3), pp.19-37.
- 10. De Wit, A., 1988. Measurement of project success. International journal of management, 6(3), pp.164-170.
- Eggers, W.D. and Startup, T., 2006. Closing the infrastructure gap: the role of publi partnerships. Deloitte.
- El Asmar, M. and Hanna, A. 2013, "Developing the Construction Project Quarterbac An Innovative Project Performance Metric" Creative Construction Conference, I Hungary
- 13. Greve, C. and Hodge, G. eds., 2013. Rethinking public-private partnerships: Strat turbulent times. Routledge.
- Grimsey, D. and Lewis, M.K., 2004. The governance of contractual relationships i private partnerships. The Journal of Corporate Citizenship, (15), p.91.
- Grimsey, D. and Lewis, M.K., 2005, December. Are Public Private Partnerships money? Evaluating alternative approaches and comparing academic and practitioner Accounting forum (Vol. 29, No. 4, pp. 345-378). Elsevier.
- Haponava, T. and Al-Jibouri, S., 2011. Proposed system for measuring project perlusing process-based key performance indicators. Journal of management in eng 28(2), pp.140-149.
- 17. Hodge, G.A. and Greve, C., 2017. On public–private partnership perform contemporary review. Public Works Management & Policy, 22(1), pp.55-78.
- 18. Ismail, S., 2009. Key Performance Indicators for Private Finance Initiative in (Doctoral dissertation, Universiti Teknologi Malaysia).
- 19. Ismail, S., 2013. Drivers of value for money public private partnership projects in 1 Asian Review of Accounting, 21(3), pp.241-256.
- 20. Joy, C.B., 2017. Project Management KPI's in Infrastructure Developments. Management.
- Leiringer, R., 2006. Technological innovation in PPPs: incentives, opportunities and Construction Management and Economics, 24(3), pp.301-308.
- 22. Lienert, I., 2009. Where does the public sector end and the private sector begin? (No International Monetary Fund.
- 23. Lim, C.S. and Mohamed, M.Z., 1999. Criteria of project success: an explora examination. International journal of project management, 17(4), pp.243-248.
- 24. Ke, Y., Wang, S. and Chan, A.P., 2010. Risk allocation in public-private pa infrastructure projects: comparative study. Journal of Infrastructure Systems, 16(4), 351.
- 25. Molenaar, K. and Navarro, D., 2011. Key performance indicators in highway de construction. Transportation Research Record: Journal of the Transportation Researc (2228), pp.51-58.
- 26. Neely, A.D., Adams, C. and Kennerley, M., 2002. The performance prism: The scor measuring and managing business success. London: Financial Times/Prentice Hall.
- 27. Osei-Kyei, R. and Chan, A.P., 2015. Review of studies on the Critical Success Fa Public–Private Partnership (PPP) projects from 1990 to 2013. International Journal c Management, 33(6), pp.1335-1346.
- 28. Tan¹, Y.T., Shen, L.Y., Yam, M.C. and Lo, A.A., 2007. Contractor key competitivene

Formatted: Font: 8 pt, Complex Script Font: 8 pt

Formatted: Space Before: 0 pt, Line spacing: Exactly 12 pt

PUBLIC PRIVATE PARTNERSHIP PROJECTS: CONCESSIONAIRE PERFORMANCE MEASUREMENT

- 29. indicators (KCIs): A Hong Kong study. ISSN 1816-9554 Copyright© 2007 A reserved and reproduction in any form prohibited unless permitted in writing by t Kong Institute of Surveyors., p.33.
- 30. Tang, L., Shen, Q., & Cheng, E. W. (2010). A review of studies on public-private pa projects in the construction industry. International Journal of Project Managemer 683-694.
- 31. Torbett, R., Salter, A., Gann, D.M. and Hobday, M., 2001. Design performance mea in the construction sector: a pilot study. University of Sussex, SPRU.
- World Bank (2009), Infrastructure Consortium for Africa (ICA) and PPIAF, Attracting Inv African Public-Private Partnership: A Project Preparation Guide, World Bank Pub Washington, DC.
- Yuan, J., Wang, C., Skibniewski, M.J. and Li, Q., 2011. Developing key performance indic public-private partnership projects: Questionnaire survey and analysis. Journal of Mai in Engineering, 28(3), pp.252-264.
- Yuan, J.F., Skibniewski, M.J., Li, Q. and Shan, J., 2010. The driving factors of china's publi partnership projects in Metropolitian transportation systems: Public sector's viewpoint. J Civil Engineering and Management, 16(1), pp.5-18.